# UNITED STATES SECURITIES AND EXCHANGE COMMISSION

Washington, D.C. 20549

# FORM 8-K

CURRENT REPORT
Pursuant to Section 13 or 15(d)
of the Securities Exchange Act of 1934

Date of Report (Date of Earliest Event Reported): December 11, 2017

# AVISTA HEALTHCARE PUBLIC ACQUISITION CORP.

(Exact Name of Registrant as specified in its charter)

Cayman Islands (State or Other Jurisdiction of Incorporation) **001-37906** (Commission File Number)

**98-1329150** (IRS Employer Identification No.)

65 East 55th Street
18th Floor
New York, NY
(Address of principal executive offices)

**10022** (Zip Code)

(212) 593-6900

(Registrant's telephone number, including area code)

## **Not Applicable**

(Registrant's name or former address, if change since last report)

Check the appropriate box below if the Form 8-K filing is intended to simultaneously satisfy the filing obligation of the registrant under any of the following provisions:

- Written communications pursuant to Rule 425 under the Securities Act (17 CFR 230.425)
- o Soliciting material pursuant to Rule 14a-12 under the Exchange Act (17 CFR 240.14a-12)
- o Pre-commencement communications pursuant to Rule 14d-2(b) under the Exchange Act (17 CFR 240.14d-2(b))
- o Pre-commencement communications pursuant to Rule 13e-4(c) under the Exchange Act (17 CFR 240.13e-4(c))

Indicate by check mark whether the registrant is an emerging growth company as defined in Rule 405 of the Securities Act of 1933 (§230.405 of this chapter) or Rule 12b-2 of the Securities Exchange Act of 1934 (§240.12b-2 of this chapter).

Emerging Growth Company x

If an emerging growth company, indicate by check mark if the registrant has elected not to use the extended transition period for complying with any new or revised financial accounting standards pursuant to Section 13(a) of the Exchange Act. o

# Item 7.01 Regulation FD Disclosure.

Attached as Exhibit 99.1 and incorporated by reference herein is an investor presentation dated December 2017, which will be used by Avista Healthcare Public Acquisition Corp. ("AHPAC") with respect to the proposed business combination (the "Business Combination") of AHPAC and Envigo International Holdings, Inc., a Delaware corporation ("Envigo") resulting in AHPAC becoming the ultimate parent company to Envigo and Envigo's direct and indirect subsidiaries, pursuant to the terms of that certain Transaction Agreement (the "Transaction Agreement") dated as of August 21, 2017, as amended on November 22, 2017 (as it may be further amended from time to time), by and among AHPAC, Avista Healthcare Merger Sub, Inc., a Delaware corporation

and direct wholly-owned subsidiary of AHPAC, Avista Healthcare NewCo, LLC, a Delaware limited liability company and direct wholly-owned subsidiary of AHPAC, Envigo, and Jermyn Street Associates, LLC, solely in its capacity as Shareholder Representative (as defined in the Transaction Agreement).

The information in this Item 7.01, including Exhibit 99.1, is furnished and shall not be deemed "filed" for purposes of Section 18 of the Securities Exchange Act of 1934, as amended (the "Exchange Act"), or otherwise subject to liabilities under that section, and shall not be deemed to be incorporated by reference into the filings of AHPAC under the Securities Act of 1933, as amended, or the Exchange Act, regardless of any general incorporation language in such filings. This Current Report will not be deemed an admission as to the materiality of any information of the information in this Item 7.01, including Exhibit 99.1.

### Forward Looking Statements

This communication includes "forward looking statements" within the meaning of the "safe harbor" provisions of the United States Private Securities Litigation Reform Act of 1995. Forward-looking statements may be identified by the use of words such as "forecast," "intend," "seek," "target," "anticipate," "believe," "expect," "estimate," "plan," "outlook," and "project" and other similar expressions that predict or indicate future events or trends or that are not statements of historical matters. Such forward looking statements include estimated financial information. Such forward looking statements with respect to revenues, earnings, performance, strategies, prospects and other aspects of the businesses of AHPAC. Envigo or the combined company after completion of the business combination are based on current expectations that are subject to known and unknown risks and uncertainties, which could cause actual results or outcomes to differ materially from expectations expressed or implied by such forward looking statements. These factors include, but are not limited to: (1) the occurrence of any event, change or other circumstances that could give rise to the termination of the Transaction Agreement and the proposed business combination contemplated therein; (2) the inability to complete the transactions contemplated by the Transaction Agreement due to the failure to obtain approval of the stockholders of AHPAC or other conditions to closing in the Transaction Agreement; (3) the ability to meet applicable listing standards following the consummation of the transactions contemplated by the Transaction Agreement; (4) the risk that the proposed transaction disrupts current plans and operations of Envigo as a result of the announcement and consummation of the transactions contemplated by the Transaction Agreement; (5) the ability to recognize the anticipated benefits of the proposed business combination, which may be affected by, among other things, competition, the ability of the combined company to grow and manage growth profitably, maintain relationships with customers and suppliers and retain its management and key employees; (6) costs related to the proposed business combination; (7) changes in applicable laws or regulations; (8) the possibility that Envigo may be adversely affected by other economic, business, and/or competitive factors; and (9) other risks and uncertainties indicated from time to time in the final prospectus of AHPAC, including those under "Risk Factors" therein, and other documents filed or to be filed with the Securities and Exchange Commission ("SEC") by AHPAC. Investors are cautioned not to place undue reliance upon any forward-looking statements, which speak only as of the date made. AHPAC and Envigo undertake no commitment to update or revise the forward-looking statements, whether as a result of new information, future events or otherwise. Anyone using the presentation does so at their own risk and no responsibility is accepted for any losses which may result from such use directly or indirectly. Investors should carry out their own due diligence in connection with the assumptions contained herein. The forward-looking statements in this press release speak as of the date of this release. Although AHPAC may from time to time voluntarily update its prior forward-looking statements, it disclaims any commitment to do so whether as a result of new information, future events, changes in assumptions or otherwise except as required by securities laws.

#### Disclaimer

This Current Report shall neither constitute an offer to sell or the solicitation of an offer to buy any securities, nor shall there be any sale of securities in any jurisdiction in which the offer, solicitation, or sale would be unlawful prior to the registration or qualification under the securities laws of any such jurisdiction. This Current Report relates to a proposed Business Combination between AHPAC and Envigo.

2

## Additional Information About the Business Combination

In connection with the proposed Business Combination between Envigo and AHPAC, AHPAC filed with the SEC a preliminary proxy statement and will file with the SEC and mail when available a definitive proxy statement and other relevant documentation to AHPAC's shareholders. AHPAC's shareholders and other interested persons are advised to read the preliminary proxy statement and the amendments thereto and the definitive proxy statement and documents incorporated by reference therein as these materials will contain important information about AHPAC, Envigo and the Business Combination. The definitive proxy statement will be mailed to AHPAC's shareholders as of a record date to be established for voting on the proposed Business Combination when it becomes available. Shareholders may obtain a copy of the preliminary proxy, and will also be able to obtain a copy of the definitive proxy statement once it is available, without charge, at the SEC's website at http://www.sec.gov or by directing a request to: Avista Healthcare Public Acquisition Corp., 65 East 55th Street, 18th Floor, New York, NY 10022.

## Participants in the Solicitation

AHPAC and its directors, executive officers and other members of its management and employees may be deemed to be participants in the solicitation of proxies from AHPAC's shareholders in connection with the proposed Business Combination. Shareholders are urged to carefully read the preliminary proxy statement filed with the SEC, and the definitive proxy statement regarding the proposed Business Combination when it becomes available, which contain important information. Information regarding the persons who may, under the rules of the SEC, be deemed participants in the solicitation of AHPAC's shareholders in connection with the proposed Business Combination are included in the preliminary proxy statement, and will be set forth in the definitive proxy statement when it is filed with the SEC. Information about AHPAC's executive officers and directors also are included in the preliminary proxy statement and will be set forth in the definitive proxy statement relating to the proposed Business Combination when it becomes available.

## Non-GAAP Financial Measures and Related Information

This communication has not been prepared in accordance with, and does not contain all of the information that is required by, the rules and regulations of the SEC. EBITDA, Adjusted EBITDA and the related pro forma information presented in this presentation are supplemental measures of Envigo's ability to service debt that are not required by, or presented in accordance with, generally accepted accounting principles in the United States ("GAAP"). EBITDA and Adjusted EBITDA are not measurements of Envigo's financial performance under GAAP and neither should be considered as an alternative to net income, operating income or any other performance measures derived in accordance with GAAP or as an alternative to cash flows from operating activities as a measure of our liquidity. As a result, not all of the information necessary for a quantitative reconciliation of forward-looking non-GAAP financial measures to the most directly comparable GAAP financial measure is available without unreasonable effort.

Envigo believes that these non-GAAP measures of financial results provide useful information to management and investors regarding certain financial and business trends relating to Envigo's financial condition and results of operations. Envigo's management uses these non-GAAP measures to compare Envigo's performance to that of prior periods for trend analyses, for purposes of determining management incentive compensation, and for budgeting and planning purposes. Envigo believes that the use of these non-GAAP financial measures provides an additional tool for investors to use in evaluating ongoing operating results and trends. Management of Envigo does not consider these non-GAAP measures in isolation or as an alternative to financial measures determined in accordance with GAAP. Other companies may calculate EBITDA and EBITDA Margin and other non-GAAP measures differently, and therefore Envigo's EBITDA and EBITDA Margin and other non-GAAP measures may not be directly comparable to similarly titled measures of other companies.

## Item 9.01 Financial Statements and Exhibits.

#### (d) Exhibit Index

Exhibit No.	Exhibit					
99.1	Investor Presentation dated December 2017.					
	3	3				

## **SIGNATURE**

Pursuant to the requirements of the Securities Exchange Act of 1934, as amended, the registrant has duly caused this report to be signed on its behalf by the undersigned hereunto duly authorized.

Avista Healthcare Public Acquisition Corp.

By: /s/ Benjamin Silbert
Name: Benjamin Silbert

Title: General Counsel and Secretary

Date: December 11, 2017



++++ Investor Presentation

December 2017



© 2017 Envigo

# Disclaimer



This presentation (the "Presentation") has been prepared solely for, and is being delivered on a confidential basis to, persons considering a possible business relationship with Avista Heathcare Public Acquisition Corp. (the "Company") or its affiliates, including Avista Capital Holdings, L.P. and its affiliates ("Avista"). This Presentation is for informational purposes only and does not constitute an offer to sell, a solicitation of an offer to buy, or a recommendation to purchase any equity, debt or other financial instruments of Envigo Holdings, Inc. ("Envigo") or any of Envigo's or the Company's affiliate securities (as such term is defined under U.S. Federal Securities Laws). No offer of securities shall be made except by means of a prospectus meeting the requirements of the Securities Act of 1933, as amended, and applicable regulations in the Cayman Islands. Any reproduction of this Presentation, in whole or in part, or the disclosure of its contents, without the prior consent of the Company is prohibited. By accepting this Presentation, each recipient agrees: (i) to maintain the confidentiality of all information that is contained in this Presentation and not already in the public domain and (ii) to use this Presentation for the sole purpose of evaluating a business relationship with the Company or its affiliates.

#### Forward-Looking Statements

This Presentation includes "forward looking statements" within the meaning of the "safe harbor" provisions of the United States Private Securities Litigation Reform Act of 1995. Forward-looking statements may be identified by the use of words such as "forecast," "intend," "seek," "target," "anticipate," "believe," "expect," "estimate," "plan," "outlook," and "project" and other similar expressions that predict or indicate future events or trends or that are not statements of historical matters. Such forward looking statements include estimated financial information. Such forward looking statements with respect to revenues, earnings, performance, strategies, prospects and other aspects of the businesses of the Company, Envigo or the combined company after completion of the proposed business combination are based on current expectations that are subject to known and unknown risks and uncertainties, which could cause actual results or outcomes to differ materially from expectations expressed or implied by such forward looking statements. These factors include, but are not limited to: (1) the occurrence of any event, change or other circumstances that could give rise to the termination of the agreement governing the business combination between the Company and Envigo (the "Transaction Agreement") and the proposed business combination contemplated therein; (2) the inability to complete the transactions contemplated by the Transaction Agreement due to the failure to obtain approval of the stockholders of the Company or other conditions to closing in the Transaction Agreement; (3) the ability to meet applicable listing standards following the consummation of the transactions contemplated by the Transaction Agreement: (4) the risk that the proposed transaction disrupts current plans and operations of Envigo as a result of the announcement and consummation of the transactions contemplated by the Transaction Agreement; (5) the ability to recognize the anticipated benefits of the proposed business combination, which may be affected by, among other things, competition, the ability of the combined company to grow and manage growth profitably, maintain relationships with customers and suppliers and retain its management and key employees; (6) costs related to the proposed business combination; (7) changes in applicable laws or regulations; (8) the possibility that Envigo may be adversely affected by other economic, business, and/or competitive factors; and (9) other risks and uncertainties indicated from time to time in the final prospectus of the Company, including those under "Risk Factors" therein, and other documents filed or to be filed with the Securities and Exchange Commission ("SEC") by the Company. You are cautioned not to place undue reliance upon any forward-looking statements, which speak only as of the date made. The Company and Envigo undertake no commitment to update or revise the forwardlooking statements, whether as a result of new information, future events or otherwise. Anyone using the presentation does so at their own risk and no responsibility is accepted for any losses which may result from such use directly or indirectly. Recipients should carry out their own due diligence in connection with the assumptions contained herein. The forward-looking statements in this Presentation speak as of the date first written above. Although AHPAC may from time to time voluntarily update its prior forward-looking statements, it disclaims any commitment to do so whether as a result of new information, future events, changes in assumptions or otherwise except as required by securities laws



# Disclaimer (Cont.)



#### Use of Projections

The financial and operating projections contained herein represent certain estimates of Envigo as of the date hereof. Envigo's independent public accountants have not examined, reviewed or compiled the projections and, accordingly, do not express an opinion or other form of assurance with respect thereto. Furthermore, none of the Company, Envigo nor their respective management teams can give any assurance that the projections contained herein accurately represent Envigo's results of operations or financial condition. This Presentation contains financial forecasts with respect to Envigo's estimated EBITDA, Pro Forma Adjusted EBITDA and Pro Forma Adjusted EBITDA Margin for Envigo's fiscal years 2017 and 2018. Neither the Company's independent auditors, nor the independent public accountants of Envigo, audited, reviewed, compiled, or performed any procedures with respect to the projections for the purpose of their inclusion in this Presentation, and accordingly, neither of them expressed an opinion or provided any other form of assurance with respect thereto for the purpose of this Presentation. In this Presentation, certain of the above-mentioned estimated information has been repeated (in each case, with an indication that the information is an estimate and is subject to the qualifications presented herein), for purposes of providing comparisons with historical data. The assumptions and estimates underlying the prospective financial information are inherently uncertain and are subject to a wide variety of significant business, economic and competitive risks and uncertainties, including but not limited to those setforth above under "Forward-Looking Statements" that could cause actual results to differ materially from those contained in the prospective financial information in this Presentation should not be regarded as a representation by any person that the results contained in the prospective financial information are indicate of future results or will be achieved. These variations could materially affect the a

#### Industry and Market Data

Unless otherwise noted, the forecasted industry and market data contained in the assumptions for the projections are based upon Envigo management estimates and industry and market publications and surveys. The information from industry and market publications has been obtained from sources believed to be reliable, but there can be no assurance as to the accuracy or completeness of the included information. Envigo has not independently verified any of the data from third-party sources, nor has Envigo ascertained the underlying economic assumptions relied upon therein. While such information is believed to be reliable for the purposes used herein, none of the Company, Envigo, their respective affiliates, nor their respective directors, officers, employees, members, partners, shareholders or agents make any representation or warranty with respect to the accuracy of such information.

#### Use of Non-GAAP Financial Measures

This Presentation has not been prepared in accordance with, and does not contain all of the information that is required by, the rules and regulations of the SEC. EBITDA, Pro Forma Adjusted EBITDA, Adjusted Revenue, Adjusted Net Income and the related pro forma information presented in this presentation are supplemental measures of our ability to service debt that are not required by, or presented in accordance with, generally accepted accounting principles in the United States ("GAAP"). EBITDA, Pro Forma Adjusted EBITDA and Adjusted Revenue are not measurements of our financial performance under GAAP and neither should be considered as an alternative to net income, operating income or any other performance measures derived in accordance with GAAP or as an alternative to cash flows from operating activities as a measure of our liquidity.



# Disclaimer (Cont.)



Envigo believes that these non-GAAP measures of financial results provide useful information to management and investors regarding certain financial and business trends relating to Envigo's financial condition and results of operations. Envigo's management uses these non-GAAP measures to compare Envigo's performance to that of prior periods for trend analyses, for purposes of determining management incentive compensation, and for budgeting and planning purposes.

Envigo believes that the use of these non-GAAP financial measures provides an additional tool for investors to use in evaluating ongoing operating results and trends. Management of Envigo does not consider these non-GAAP measures in isolation or as an alternative to financial measures determined in accordance with GAAP.

Other companies may calculate EBITDA, Pro Forma Adjusted EBITDA and Pro Forma Adjusted EBITDA Margin and other non-GAAP measures differently, and therefore Envigo's EBITDA, Pro Forma Adjusted EBITDA and Pro Forma Adjusted EBITDA Margin and other non-GAAP measures may not be directly comparable to similarly titled measures of other companies. A reconciliation of Non-GAAP measures used in this presentation to the most closely comparable GAAP measure is set forth in the Appendix.

## Additional Information

In connection with the proposed business combination between Envigo and the Company, the Company filed with the SEC a preliminary and definitive proxy statement and will file and mail when available a definitive proxy statement and other relevant documentation to the Company's stockholders. This Presentation does not contain all the information that should be considered concerning the proposed business combination. It is not intended to form the basis of any investment decision or any other decision in respect to the proposed business combination. The Company's stockholders and other interested persons are advised to read, when available, the definitive proxy statement in connection with the Company's solicitation of proxies for the special meeting to be held to approve the transactions contemplated by the proposed business combination because these materials will contain important information about Envigo, the Company and the proposed transactions. The definitive proxy statement will be mailed to the Company's stockholders as of a record date to be established for voting on the proposed business combination when it becomes available. Stockholders will also be able to obtain a copy of the preliminary and definitive proxy statement once it is available, without charge, at the SEC's website at http://sec.gov or by directing a request to: Avista Healthcare Public Acquisition Corp., 65 East 55th Street, 18th Floor, New York, NY 10022.

This Presentation shall not constitute a solicitation of a proxy, consent or authorization with respect to any securities or in respect of the proposed business combination.

#### Participation and Solicitation

The Company and its directors, executive officers and other members of its management and employees may be deemed to be participants in the solicitation of proxies from the Company's stockholders in connection with the proposed business combination. Stockholders are urged to carefully read the definitive proxy statement regarding the proposed business combination when it becomes available, because it will contain important information. Information regarding the persons who may, under the rules of the SEC, be deemed participants in the solicitation of the Company's stockholders in connection with the proposed business combination will be set forth in the definitive proxy statement when it is filled with the SEC. Information about the Company's executive officers and directors also will be set forth in the definitive proxy statement relating to the proposed business combination when it becomes available.

With respect to nonpublic information, we must also caution you that federal securities laws prohibit the purchase or sale of securities based on such information.

Moreover, you will be made insiders and as such will be restricted from buying and selling securities based on non-public information, and must hold such information in confidence. If any of you do not wish to be so restricted, you should not attend these presentations or accept the materials prepared in connection therewith.

Certain statements contained herein relate to the Company or certain of its affiliates. An investment in the Company is not an investment in Avista or any such fund.



# **Transaction Overview**



# Transaction Highlights

- Avista Healthcare Public Acquisition Corp. ("AHPAC") and Envigo International Holdings, Inc. ("Envigo"), a leading early stage contract research organization ("CRO") providing a diverse set of non-clinical discovery and safety assessment services for the biopharmaceutical, chemical and crop protection industries as well as laboratory animal science tools (i.e. research model technologies) have entered into a definitive merger agreement
  - Pro forma enterprise value of \$917mm represents 10.5x CY18E Pro Forma Adjusted EBITDA
- Pro forma net leverage of 3.9x LTM 9/30/2017 Pro Forma Adjusted EBITDA
- + Expected transaction close by early 2018

# Premier Sponsorship and Alignment of Interests

- + 50% of founder shares allocated to Envigo shareholders
- + Envigo shareholders will purchase 25% of the private placement warrants
  - + Two warrants are exercisable to purchase one whole Class A ordinary share for \$11.50 per share
- Assumes \$100mm cash consideration to Envigo shareholders at closing
- Tax Receivable Agreement provides for Company to make annual cash payments to Envigo shareholders related to 85% of tax savings resulting from net operating losses generated pre-closing

# Management and Board

- + 7 member Board of Directors with at least 4 independent members
- Initial board to include at least 2 AHPAC representatives and other qualified individuals including certain current Envigo board members
- + Adrian Hardy, current President & Chief Executive Officer, to continue and serve on the Board of Directors
- + Existing Envigo management to continue to operate the business



# Transaction Overview (Cont.)



(\$mm except per share amounts)

Illustrative Pro Forr	na Valuatio	n				
Total basic common shares outstanding		64.7				
Cost per share		\$10.00				
At issuance equity value		\$647				
Plus: pro forma net debt						
At issuance enterprise value		\$917				
	Metric					
x 12/31/17E PF Adj. EBITDA	\$71.6	12.8x				
x 12/31/18E PF Adj. EBITDA	\$87.3	10.5x				

Ownership		
(basic shares in millions)		
Ownership	Shares	% Own.
AHPAC public equity	31.0	47.9%
AHPAC founders	3.9	6.0%
Envigo shareholder equity	29.9	46.1%
Total	64.7	100.0%

Illustrative Sources and Uses						
Sources	\$ Amount	Uses	\$ Amount			
AHPAC Trust Account	\$312	Equity Issued to Selling Equityholders (1)	\$299			
Selling Equityholders Rollover Equity	260	Cash to Selling Equityholders	100			
Founder Shares	78	Founder Shares Retained	39			
Rollover Net Debt	269	Rollover Net Debt	269			
		Paydown of Debt and Accrued Interest Net of Excess Cash	164			
		Estimated Cash Transaction Fees & Expenses	47			
Total Sources	\$918	Total Uses	\$918			



# Recent Avista-Affiliated Healthcare IPOs



AHPAC's management has experience executing financial structuring solutions in both private and public markets

- + Extensive experience managing companies in public markets
- + Completed strategic, accretive M&A deals including both tuck-in acquisitions and transformational mergers
- + Has used strong relationships to successfully raise committed debt financing during difficult economic environments

Public Market Expertise							
Company		Business Summary	Financial Structuring				
inc Research	+	Leading global Contract Research Organization, or CRO, focused on Phase I to Phase IV clinical development and commercial services for the biopharmaceutical and medical device industries	+ + +	Executed \$150mm IPO (Nov. 2014), five follow-on offerings and three stock buybacks Completed three cash acquisitions while private, including the approximately ~5232mm all-cash acquisition / take private of Kendle International (2011) (NASDAQ: KNDL)  Re-priced term loan twice prior to the IPO, lowering the interest rate by 275 bps and removing all financial maintenance covenants			
Lantheus	+	Supplier of medical imaging products for nuclear and ultrasound cardiovascular diagnostic imaging procedures  Spinout from Bristol-Myers Squibb	+	Executed \$74mm IPO (Jun. 2015) and five follow-on offerings Negotiated \$50mm revolver and \$365mm term loan post-IPO			
VWR We Enable Science	+	Leading global distributor of equipment and consumable supplies to the laboratory sector Minority investment alongside Madison Dearborn Partners	+	Executed \$617mm IPO (Oct. 2014) and five follow-on offerings Completed eleven bolt-on acquisitions post-IPO			
WG WARNER CHILCOTT	+	Leading specialty pharmaceutical company focused on developing, manufacturing and marketing branded prescription pharmaceutical products, with a concentration in women's healthcare and dermatology  Led leveraged buyout consortium in the go-private transaction	+	Executed \$1.1bn IPO (Sep. 2006)  Acquired Proctor & Gamble's global pharmaceutical business for \$3.1bn (100% debt financed)			
(II) ConvaTec	+	Global medical products and technologies company, with leading market positions in wound therapeutics, ostomy care, continence and critical care, and infusion devices used in the treatment of diabetes and other conditions  Carve-out from Bristol Myers Squibb, joint acquisition with Nordic Capital	+	Executed \$1.8bn IPO (Oct. 2016) and two secondary offerings  Notable acquisitions include Unomedical, a leading European manufacturer of single- use medical devices and infusion sets, and \$321mm acquisition of 180 Medical, a leader in the home delivery of catheters and urologic medical supplies in the U.S.			
optinose <sup>-</sup>	+	Specialty pharmaceutical company focused on the development and commercialization of products for patients treated by ear, nose and throat (ENT) and allergy specialists Current lead product candidate, XHANCE (fluticasone propionate) nasal spray, is approved for the treatment of nasal polyps in patients 18 years of age and older and is in development for the treatment of chronic sinusitis	+	Executed \$138mm IPO (Oct. 2017)  Completed multiple financings while private, including ~\$37mm of Series D preferred stock to fund product development			



Note: Certain examples presented herein are for informational purposes only. It should not be assumed that investments made in the future will be comparable in quality or performance to the examples



Full Service, Mission Critical, Non-Clinical Capabilities with Global Reach

**Leading Market Position in an Industry with Strong Fundamentals** 

Diverse Customer Base with High Retention and Recurring Revenue / Strong Revenue Visibility



**Distinct Competitive Position** 

Track Record of Implementing Operational Improvements, Enhancing Service Quality and Improving Profitability

**Attractive Organic Growth Strategy** 

Scalable M&A Platform

**Experienced Management Team** 



# A Leading Non-Clinical CRO



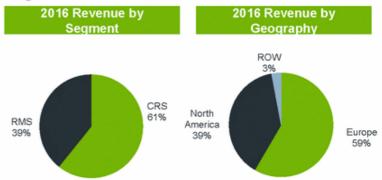
Provides mission-critical products and services to the life sciences, chemical, and crop protection industries through its CRS and RMS segments



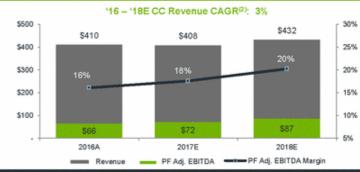
- Contract Research Services ("CRS") provides research-to-registration product development support services to the biopharmaceutical, crop protection, and chemical industries
  - Safety testing is required by law in all developed countries and must be performed in animals before humans
  - CRS provides a comprehensive suite of mission-critical services such as safety assessment (e.g. toxicology studies), analytical chemistries and environmental risk assessment
  - Increasing preference for outsourcing to "variabilize" fixed costs of biopharma R&D and to access specialized capabilities
- Research Models & Services ("RMS") provides research-quality animals, standard and custom diets (Teklad branded products), and associated services
  - Research model market is critical to research and development, and no substitutes to research models exist

# **Key Statistics**

- + Top-3 non-clinical CRO globally (6% market share)
- Second largest RMS provider globally by revenue, with approximate market share of 15%
- 28 operating facilities across N. America, Europe, Asia and the Middle East
- Serving over 65 countries
- Supports more than 5,000 customers across biopharma, chemical and crop protection industries, was well as academia and government
- Customers include 17 of top 20 global biopharmaceutical companies and 10 of top 20 crop protection and chemical companies



# Consolidated Revenue and PF Adj. EBITDA (\$mm)(1)





Source: Envigo management and Wall Street research.

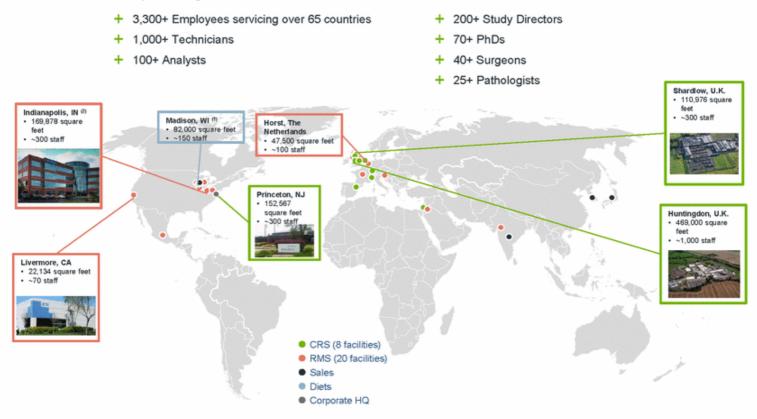
1) Figure s presented are non-GAAP measures used by management. See reconciliation on page 41 in Appendix

Shown on a constant currency basis.

# **Global Footprint**



Established presence throughout North America, Europe, Asia, and the Middle East with a network of 28 operating facilities



Madison, Wi facilities include both bioproducts processing building and isolators/diet building.
 Indianapolis, IN facilities include isolators/distribution building, barrier/isolators building, admin building and separate barrier building.

# Envigo's Position in the Biopharma R&D Process





- Wide array of products and services enable customers to reduce costs, increase speed and enhance productivity and effectiveness in drug discovery and development
- Through the acquisition of Harlan, Envigo expanded into the RMS business and broadened its support for the biopharmaceutical, crop protection and chemical industries, as well as universities, government, and other research organizations



# Envigo's Business Evolution



60+ years of experience as a CRS provider and 150 years of combined industry experience between predecessor companies 1950 1930 2009 2012 2014 2015 2016 2017 1951: Predecessor of 2009: LSR is Life Sciences taken private Research, Inc. (LSR) and delisted is founded from the NYSE LSR 2014: Parent Holding Company acquires Harlan Laboratories Holdings Corp. ++++ **ENVIGO ENVIGO** 2012: Current borrower is incorporated for purpose of 2015: The senior secured company notes offering rebrands under the new name 1980: Harlan 2008: Harlan 1931: Harlan "Envigo" Industries Laboratories Industries is acquires GIBCO unified under founded (Sprague Dawley one brand and Teklad) harlan 2005: Genstar purchases controlling interest in Harlan

# Attractive CRO Sector Fundamentals



## + Evidence of sustained sector upturn:

- Non-clinical CRO market projected by industry analysts to increase at a ~10% CAGR over next 4 years
- Large biopharma continues to rationalize capacity and increase level of outsourced non-clinical activity
- Volume levels in the non-clinical CRO sector have increased over the past two years driven by robust levels of biotech funding and increased outsourcing from large biopharma

## + Other relevant trends:

- Only three industry players with global scale: Envigo, Labcorp / Covance and Charles River Labs
- Large biopharma companies are consolidating their vendors which is putting an emphasis on non-clinical CROs with geographic reach and comprehensive service offerings
- Non-clinical testing increasingly complex, so drug developers need access to highly specialized capabilities
- Large biopharma continues to look towards biotech (either via partnership investing or M&A) to drive their innovation engines
  - Public equity markets contribute only a small portion of funding for non-clinical R&D (~9% of total external sources)

## **Outsourced Non-Clinical CRO Market (\$B)**



## Compounds in Pipeline by Phase





Source: Wall Street research, Frost & Sullivan report and 3rd party research

# Contract Research Services (CRS) Overview



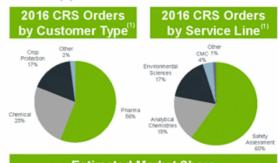
Diversified range of research-to-registration product development support services

## + Offerings

- + 60+ years of experience from an industry founder
- 8 research facilities across North America, Europe, and Middle East with >300 animal rooms in total
- Cell and animal-based safety testing of new medicines, industrial chemicals, and crop protection products
- Regulatory and scientific consultancy to optimize development programs and product registration strategies
- Strong operational focus in safety assessment, analytical chemistries and environmental sciences
- Standalone safety testing services, integrated program packages, and full range program management services

## + Strengths

- Global presence with the full-service capabilities necessary to win preferred provider contracts with large multinational customers
- One of only three global companies that can perform end-to-end non-clinical testing from early development to product registration, for biologics and small molecules
- Leader in a variety of higher value, specialty toxicology services (inhalation, biologics, reproductive, etc.)
- Multiple preferred partnership arrangements with large biopharma and multinational crop protection and chemical companies











Source: Envigo management and Wall Street research.

1) Gross orders shown on a constant currency basis

Shown on an actual FX basis, excludes discontinued and divested operations (Switzerland and ILS Shown on a constitut numeric disaster.)

# Research Models & Services (RMS) Overview



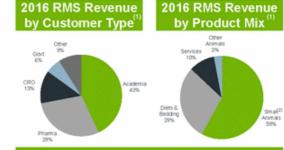
Diversified range of products and services to R&D-based life science companies as well as academic and government institutions

## + Offerings

- + 80+ years of experience from an industry founder
- Research-quality animals, including standard and specialty small animal strains
- Industry-leading standard and custom Teklad diets for laboratory animals, plus bedding and enrichment products
- Value-added services, including custom animal breeding, surgical services, colony housing, and genetic and health monitoring
- + Biologic products including tissue, serum and antibodies
- 20 operating facilities in North America, Europe, Middle East, and Asia

## + Strengths

- High product stickiness customers focus on avoiding variability in their data
- Leading provider of fixed formula diets and PhD nutritionists for custom diet preparation
- Strong specialty oncology portfolio, including 2015 launch of world's first nude severe combined immunodeficiency mouse and 2017 launch of radiation-resistant immunodeficient mouse











Source: Envigo management and Wall Street research.

Shown on a constant currency basis. RMS revenue net of intercompany revenue e
 includes freight and container revenue.

Shown on an actual FX basis. RMS revenue net of intercompany revenue eliminations

# Diverse and Strong Customer Base with High Retention and Recurring Revenue



Diverse, blue-chip customer base in both CRS and RMS, with limited concentration at the segment or Group level

# Envigo's largest customer represented <6% of revenue in the past 2 years

CRS Top Customers <sup>(1)</sup>				RMS Top Customers <sup>(1)</sup>					
% Order Intake						% Orde	r Intake		
CRS Customer	Segment	2015	2016	Years with	RMS Customer	Segment	2015	2016	Years with
CRS Customer A	Top 20 Pharma	9%	8%	>30	RMS Customer A	CRO	3%	3%	>30
CRS Customer B	Top 20 Pharma	3%	4%	>20	RMS Customer B	Top 20 Pharma	2%	3%	>30
CRS Customer C	Mid Cap Crop		4%	>20	RMS Customer C	Top 20 Pharma	1%	2%	>30
CRS Customer D	Top 5 Crop	2%	3%	>15	RMS Customer D	Top 20 Pharma	1%	1%	>30
CRS Customer E	Mid Cap Pharma	2%	3%	>5	RMS Customer E	CRO	1%	1%	>20
CRS Customer F	Mid Cap Crop		2%	>15	RMS Customer F	Top 20 Pharma	1%	1%	>20
CRS Customer G	Top 20 Pharma	3%	2%	>20	RMS Customer G	Top 20 Pharma	1%	1%	>20
CRS Customer H	Biotech	1%	2%	<5	RMS Customer H	CRO		1%	<5
CRS Customer I	Mid Cap Pharma		2%	<5	RMS Customer I	Academic	1%	1%	>20
CRS Customer J	Mid Cap Pharma		2%	>10	RMS Customer J	Government	1%	1%	>20

# Top 5 customers represent less than 13% of orders

Preferred Partnerships						
Description	Aggregate Orders <sup>(2)</sup>					
+ Sole global preferred provider of nonclinical development	~\$65m					
+ One of two global preferred providers of nonclinical development	~\$35m					
+ Sole provider of respiratory specialty toxicology services						
+ One of three global preferred providers of nonclinical development	~\$25m					
+ Global preferred provider in CRS or RMS (29 relationships)	~\$170m					



 <sup>\*=</sup> Ranked outside of top 10.
 Represents Order Intake in 2014 – 2016.

# Strong Revenue Visibility



Envigo typically has forward 12 month revenue visibility of >60%





CRS

- Envigo has 7-8 months of future CRS revenue in current backlog
- Backlog typically translates to revenue within 9 months
  - Studies range in duration from weeks to months; very few studies longer than 1 year duration
  - Studies in backlog are either on-going or generally projected to start within next 6 months
- Proposal/bid volume has been strong due to improved macro non-clinical environment, strengthening biotech demand and REACH chemical work
- Research models and diets is a highly stable consumable business
- Very high customer retention as customers prefer to use a consistent animal model in experiments to minimize variability

RMS

 Despite seasonality, revenue is quite consistent over historical periods due to stable end markets and customer stickiness



Source: Wall Street Research.

RMS revenue before intercompany elimination

# **Distinct Competitive Position**



- + Established global footprint including owned facilities totaling ~1.8mm square feet; estimated replacement value >\$200mm<sup>(1)</sup>
- + Unwavering adherence to strict standards set by regulatory (e.g. EPA, FDA, USDA) and accreditation (e.g. AAALAC) bodies
- + Equipment must be validated according to strict guidelines
- Highly educated and experienced workforce including 70+ PhD scientists, 40+ surgeons and 25+ pathologists
- + All operations employees given in-depth training on animal welfare and regulatory compliance

### CRS

## Strong reputation with regulators

- Maintained a reputation for quality for 60+ years
- Produces thousands of study reports used in regulatory filings each year, garnering a level of trust among regulators that is critical to clients

## Massive background data assets

 With approximately 1,000 animal studies per year, Envigo has collected a comprehensive set of background data that is needed for interpretation of biologic findings

# **RMS**

## Strong customer loyalty

- + 80+ years of experience in RMS
- 16 of Envigo's top 20 customers have been repeat customers for 15+ years
- Reduces experimental variability for customers by supplying genetically consistent animal models time after time, which deters customers from product switching and ensures repeat business

## Highly specialized infrastructure

- Specialized biosecurity procedures and equipment which protect animals against disease
- Specialized assays, instruments, computer systems, process monitoring and control systems



1) Reflects owned properties onl

# **Experienced Management Team**





╶╂╌╂╌╂

# Attractive Organic Growth & Margin Expansion Opportunity



Significant and multi-layered growth initiatives

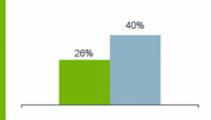




# Benchmarking to Charles River Validates Identified Margin Expansion Opportunities

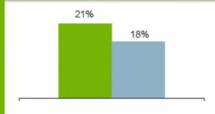






- Actions on RMS footprint and logistics efficiencies will drive margin expansion
- To be aided by moderate growth via expansion in service offering and favorable mix shift

LTM 9/30/2017 SG&A<sup>(2)</sup> (% of Revenue)



- Identified opportunities to drive operating leverage (e.g. consolidation of back office functions located at divisional level)
- Focused on additional productivity initiatives (e.g. FTE reductions in finance and HR)

LTM 9/30/2017 PF Adjusted EBITDA Margin<sup>(3)</sup>



+ Focus on margin enhancement opportunities positions Envigo to close gap with Charles River



- 1) Charles River filings.
- 2) Envigo SG&A excludes stock-based compensation, intangible amortization, and private company costs that will be discontinued upon AHPAC transaction, and includes estimated public company costs 3) Excludes discontinued and divested operations (Switzerland and ILS). LTM 9/30/2017 Pro Forma Adjusted EBITDA figures inclusive of estimated net public company operating expenses for Envigo.

# Scalable M&A Platform



Demonstrated ability to execute acquisition growth strategy to accelerate EBITDA growth

## **Key Points**

- + Scale players are driving consolidation
- Significant opportunity to accelerate growth through acquisitions
- Potential to unlock scale and scope efficiencies
- + Ability to expand geographic reach and offerings
- Clear vision and line of sight into potential near-term acquisition candidates

# **Envigo Acquisition Criteria**

- + Achievability of cost and market synergies
- + Increased geographic reach and penetration
- Enhanced product offering, technical expertise and valueadded services
- + Cash flow accretive in the short-term

# **Potential Targets**

Mid-Sized non-clinical CROs

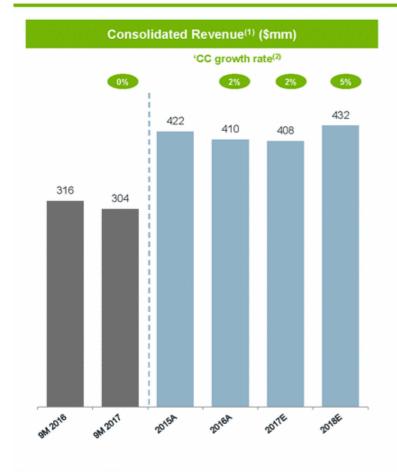
Specialized RMS providers

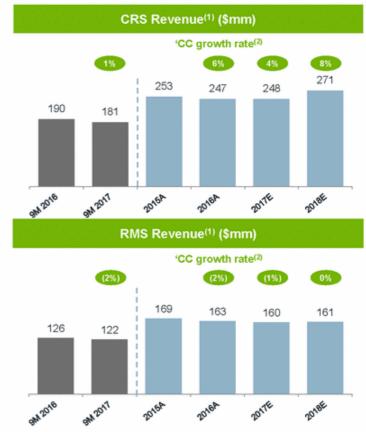
Bioanalytical service providers



# Historical and Projected Revenue





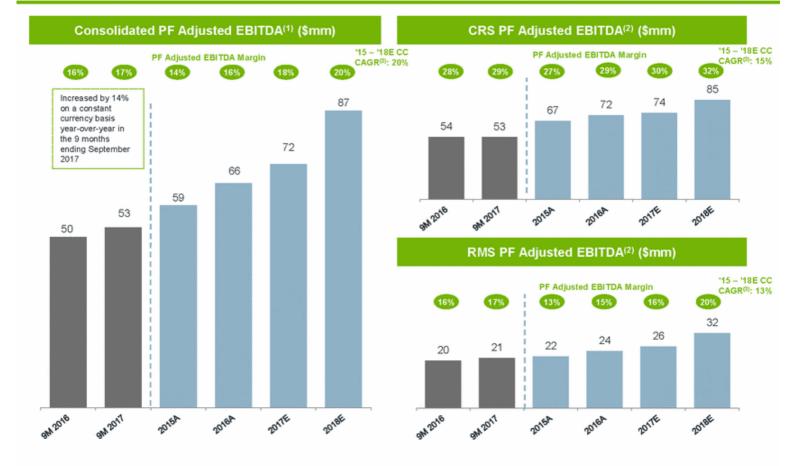




Shown on an actual FX basis, excludes discontinued and divested operations (Switzerland and ILS) RMS revenue net of intercompany revenue elimination
 Shown on a constant currency basis, excludes descontinued and divested operations (Switzerland and ILS).

# Historical and Projected Pro Forma Adjusted EBITDA ENVIGO



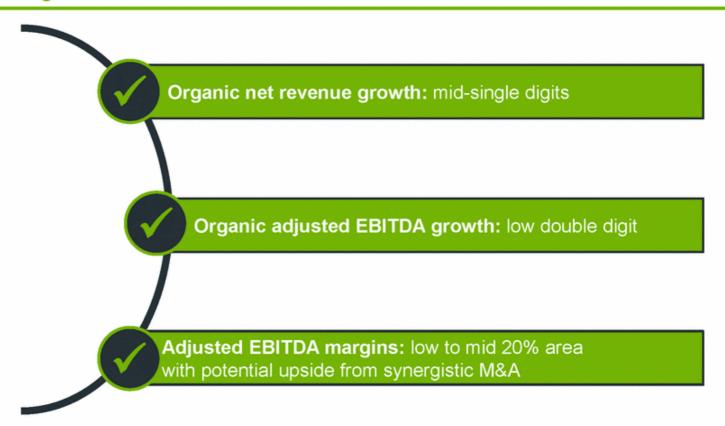




Shown on an actual FX basis, Figures presented are non-GAAP measures used by management. See reconciliation on page 41 in Append

CRS and RMS Pro Forms Adjusted EBITDA before corporate co
 Shown on a constant currency basis.



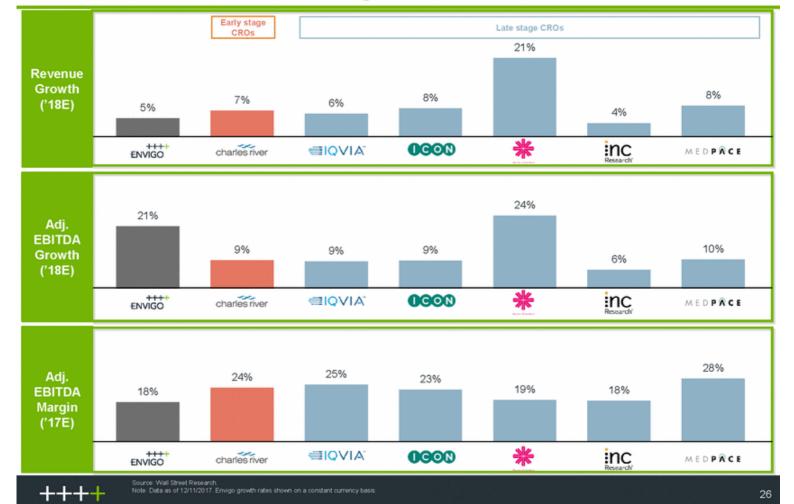




Note: These targets are forward-looking, are subject to significant business, economic and competitive uncertainties and contingencies, many, of which are beyond the control of Envirop and its management and are based upon assumptions with respect to future decisions, which are subject to change. Actual results may very and these variations may be material. Nothing in this presentation should be regarded as a representation by any person that these goads will be achieved and Envirop undertakes no duty to update its goals.

# Peer Financial Benchmarking





# Peer Valuation Benchmarking





++++

Source: Wall Street Research. Note: Market data as of 12/11/2017.



Full Service, Mission Critical, Non-Clinical Capabilities with Global Reach

**Leading Market Position in an Industry with Strong Fundamentals** 

Diverse Customer Base with High Retention and Recurring Revenue / Strong Revenue Visibility



**Distinct Competitive Position** 

Track Record of Implementing Operational Improvements, Enhancing Service Quality and Improving Profitability


**Attractive Organic Growth Strategy** 

Scalable M&A Platform

**Experienced Management Team** 







# Leading Market Position with Strong Fundamentals



## **Non-Clinical Testing Segment**

Non-clinical CRO industry growth estimated to be 9-10% per annum over the next four years, with expected outsourced non-clinical development spend to be \$5.8bn by 2020

# Increasing Demand From Large to Mid-tier Biopharma Clients

- + Increasing penetration in non-clinical outsourcing market
- Rise in demand resulting from increased study complexity

# **Growing Biologics Pipeline**

- + Requires increasingly complex testing
- + Tailored medicine means more targets for discovery and safety work

## Crop and Chemical Markets have Different Drivers and Cycles

- Strict regulations drive chemical testing demand
- + Innovative crop protection agents needed to meet global food production requirements

# **Envigo Strengths**

- Third largest non-clinical CRO and market leader in crop protection / chemical
- + Second largest provider of research models
- One of only three companies that can perform end-to-end non-clinical testing globally from early development to product registration, for biologics and small molecules
- + Leader in a variety of higher-value, specialty toxicology services (inhalation, biologics, reproductive, etc.)
- + Sustainable momentum in a recession-resistant industry not driven by consumer spending
- + Leading provider of fixed formula diets and PhD nutritionists for custom diet preparation



Source: Wall Street research

# Market Growth Drivers For Envigo Are Strong



# **Biopharmaceutical**

- + Robust growth in early stage product development
- + Increased outsourcing of safety studies as large biopharma looks to reduce fixed costs
- + Consolidation of large biopharma vendor lists favors the big three CROs
- Strong growth in small biopharma R&D translates directly into CRO growth as they have little or no internal capability to do non-clinical research
- + Diverse and robust biotech funding environment for non-clinical research

# **Chemical & Crop Protection**

- + Increasingly stringent regulatory scrutiny continues to drive regulations that increase the amount of safety testing required
- + Crop protection demand driven by the ongoing need to increase the efficiency of food production to feed growing global populations

# **Government & Academia**

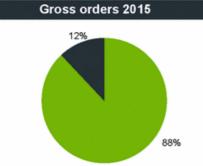
- NIH initiatives to increase funds to research and development, such as 21st Century Cures bill
- + EU and UK funding for research remains high

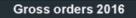


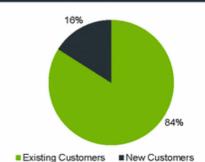
# Diverse and Strong Customer Base with High Retention and Recurring Revenue











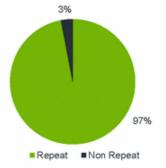
# **RMS Customer Stickiness**

Proportion of customers that placed orders in last 2 of 3 years

■ Existing Customers ■ New Customers

Proportion of 2016 customers that placed orders in 2015 (in value)







Excludes discontinued and divested operations (Switzerland and ILS)

# Margin Enhancement Achievements and Opportunity



## **Margin Enhancement Opportunities**

### Achievements Update

Timing for Full Achievement



\$15mm+ revenue growth

# Commercial Revenue Opportunity

- + Change order process improvement
- New sales organization to optimize targeting, reach and frequency
- \$3mm change order process improvement underway
- Commercial team recently reorganized



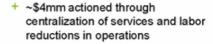
24 months



\$10mm+ cost reduction

# **Operations Cost Savings**

- Process driven savings by reducing waste, process improvement and service consolidation
- + Shared administrative resources



+ EU and NA transport project underway – expected to generate \$2-3mm annual savings



30 months



\$5mm cost reduction

# G&A Cost Savings

- Finance, HR, IT centralization and process improvement
- + Increased controls over consultancy spend
- \$2mm labor reductions in Finance,
   HR, Procurement, IT and Corporate
- \$3mm more anticipated to action over 30 months



30 months



### Q3 2017 Financial Performance Update



- Q3'17 adjusted revenues of \$104mm, increased by 2.7% year over year (1.7% on a constant currency basis), as growth in CRS was offset by RMS volume decline
  - Q3'17 CRS adjusted revenue increased 6.5% on a constant currency basis primarily due to strength of orders in H1'17
  - Q3'17 RMS revenue declined 5.4% on a constant currency basis primarily due to sales force disruption in the quarter
- + Q3'17 PF Adj. EBITDA of \$18mm, increased 36% year over year (36% on a constant currency basis); PF Adj. EBITDA margins improved from ~13% in Q3'16 to ~18% in Q3'17 driven by CRS revenue growth and productivity improvements
  - + CRS generated ~80% of EBITDA in Q3'17 and will be the primary driver of future EBITDA growth



#### PF Adjusted EBITDA (\$mm) (1)





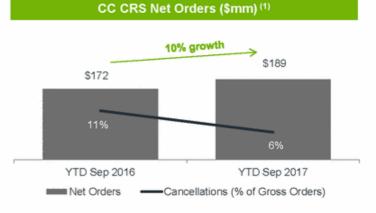
1) Excludes discontinued and divested operations (ILS) Adjusted EBITDA figures inclusive of estimated net public company operating expenses for Envigo

## Q3 2017 YTD CRS Order Performance Update



- CRS business experiencing strong momentum in gross orders, generating \$201 million for 9 months ended September 2017 (+4% constant currency growth year-on-year)
  - Broad-based, diverse order intake across customer type and therapeutic areas
- YTD Sep 2017 net orders up 10% versus YTD Sep 2016 on a constant currency basis
  - Cancellations declined during the first nine months of 2017, at ~6% of gross orders versus ~11% of gross orders during the same period in 2016
  - Strong order flow best indicator of future revenue growth, providing visibility into forecasted revenues and demonstrating robust demand for Envigo's services
  - Robust pipeline for near-term RFP opportunities supports continued growth in net orders







) Shown on a constant currency basis, excludes ILS and discontinued operations in Switzerland







- + Gross orders have been steady over the last two years, despite the closure of one of the segment's largest sites (Switzerland)
- + Cancellation rates increased in mid-2016 after a period of being below historical norms, but have returned to normal levels in TTM
- Strong pipeline of new proposals / bids expected to drive continued growth in near-term

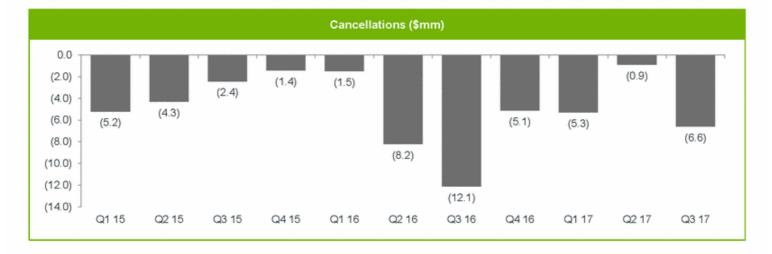


Presented on a rolling LTM basis
 Shown on a constant currency basis, excludes discontinued and divested operations (Switzerland and LS) as well as Israel

## **CRS Cancellations Summary**



- High cancellation rates and study delays in Q2/Q3 2016 significantly impacted CRS revenues and EBITDA
  - Approximate \$10mm and \$5mm impact on revenue and EBITDA, respectively, attributable to above average cancellations in Q2/Q3 2016
- + Historically, cancellations have averaged ~\$5mm per quarter
- + Cancellations over the last four quarters have returned to normalized levels





Note: Shown on a constant GBP-USD rate of 1.30

### Chemical & Crop Protection Sector Dynamics




## Chemical Industry Regulations and New Products Drive Post-REACH Business

- World regulators are increasingly looking to ensure the safety of chemicals for both humans and the environment, and increasing regulations drive increased volumes for CROs
  - Largest current example is the European REACH legislation
  - Other countries are expected to follow suit, creating future growth
- Approximately 75% of chemical spend is estimated to be outsourced to CROs due to the complexity of regulatory requirements

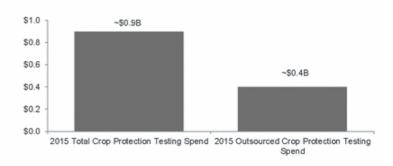
#### Global Crop Protection Industry Growth Expected

- Demand for CRO services driven both by development of new active ingredients and regulations requiring re-testing of older products on the market
- New actives ingredient programs driven by increasing demand for higher crop yields and better pest control
- Newly registered compounds in Europe require re-testing every 10 years to ensure compliance to modern safety standards
  - May extend to older registered products (similar to REACH) in the future

#### **Total Chemical Testing Spend (\$b)**



#### **Outsourced Crop Protection Testing Spend (\$b)**





Source: Wall Street research and L.E.K. analysis

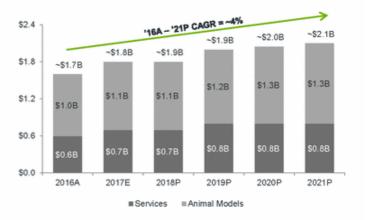
38

### Research Models Market

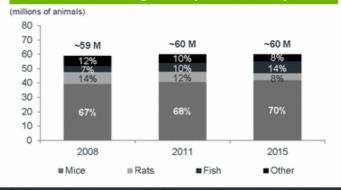


- R&D activities in the academic sector and biopharmaceutical industry drive need for animal models, especially mice models
- Approximately 77% of the animal testing market consists of rats and mice as they best mimic human disease and are smaller and less expensive than higher mammals
  - Envigo is a well-established provider of traditional mouse and rat strains
  - Strongest growth exhibited in Envigo's core services such as surgery, contract breeding, cryopreservation, and rederivation
- As niche studies and complex research become more commonplace, biopharmaceutical companies expected to purchase more research models and leverage the efficiency and scale of CROs
  - Secular shift towards higher-margin specialty models and disease-specific models driving market growth
  - Experts expect the percentage of animals purchased by biopharma to increase to ~95+% in the next 5 years
- Financial support in the form of private investment, grants, and government sponsored funding remains strong

#### RMS Market Growth (\$b)



### Global Animal Usage for Experimental Purposes





Source: L.E.K. analysis

39

## Capital Expenditures



(\$mm)	2015A	2016A	2017E	2018E
Maintenance and Regulatory	\$10.0	\$15.2	\$10.0	\$12.0
Profit Growth	6.1	4.3	5.0	10.0
Capex	\$16.1	\$19.5	\$15.0	\$22.0
% of Revenue	3.8%	4.7%	3.7%	5.1%
Adj. EBITDA - Capex	\$43.3	\$46.5	\$56.6	\$65.3
% Conversion	72.9%	70.5%	79.0%	74.8%

#### **Recent Capital Investments**

- Invested ~\$1mm to upgrade Barcelona CRS facility (HVAC, cage washers, other improvements) and achieve AAALAC accreditation
- Invested ~\$2mm in next generation digital telemetry equipment at Huntingdon, Princeton and Barcelona CRS facilities to provide continuous monitoring of key cardiovascular safety measures, supporting client and regulatory demand for better insight into potential test agent cardiac toxicity
- + Invested ~\$2mm to implement HR and finance systems needed to support increased scale of business and enable back office efficiency as business grows
- Invested ~\$4mm to renovate Horst barriers; scope included replacement autoclaves and caging, among other facility improvements



# Non-GAAP Reconciliation – Pro Forma Adj. EBITDA



(\$mm)	2015A	Q1 16	Q2 16	Q3 16	Q4 16	2016A	Q1 17	Q2 17	Q3 17	LTM 9/30/2017	2017E	2018E
Revenue	\$438	\$108	\$110	\$103	\$94	\$415	\$101	\$99	\$104	\$398	\$408	\$432
Revenue from discontinued Swiss operations	(9)	0	(0)	0	0	0	0	0	0	0		
Revenue from divested ILS operations	(7)	(1)	(2)	(2)	(0)	(5)	0	0	0	(0)		
Adjusted Revenue	\$422	\$107	\$108	\$101	\$94	\$410	\$101	\$99	\$104	\$398	\$408	\$432
Consolidated net income/(loss)	(\$68)	(\$8)	(\$0)	(\$20)	(\$11)	(\$40)	\$2	\$1	(\$2)	(\$10)		
Interest expense, net	45	12	12	12	12	47	11	12	12	47		
Taxation	2	2	(1)	(2)	(3)	(4)	4	0	1	1	- 1	
Depreciation and amortization	29	6	6	6	6	23	5	6	5	22		
Adjustments - "above the line"						1						
GAAP pension expense	2	1	1	1	0	3	1	1	1	3		
Stock compensation (credit)/expense	9	(1)	(3)	1	(1)	(5)	(3)	(0)	0	(4)		
Non-recurring items and restructuring charges (1)	16	2	(3)	6	2	7	1	1	2	6	- 1	
Sponsor management fees and expenses	2	1	1	1	1	3	1	1	1	2	- 1	
EBITDA losses from discontinued Swiss operations	11	1	1	0	(1)	1	0	0	0	(1)		
Adjustments - "below the line"												
Loss in extinguishment of debt	0	0	0	0	3	3	0	0	0	3		
Foreign exchange (gain)/loss	12	1	7	3	9	21	(2)	(7)	(3)	(2)	- 1	
Goodwill impairment loss	0	0	0	0	1	1	0	0	0	1		
Loss (gain) on disposition of assets	0	0	0	0	1	1	0	0	0	1		
Adjusted EBITDA	\$58	\$16	\$19	\$13	\$16	\$64	\$20	\$14	\$18	\$67	\$70	\$86
EBITDA losses from divested ILS operations	0	0	0	0	(0)	1.	0	0	0	(0)		
Net pro forma public company benefit/(expense)	2	0	0	0	0	2	0	0	0	2	2	2
Pro Forma Adjusted EBITDA	\$59	\$17	\$20	\$14	\$16	\$66	\$20	\$14	\$18	\$69	\$72	\$87



<sup>1)</sup> Non-recurring items and restructuring charges include reduction in force, restructuring, integration and transition expenses, business interruption insurance proceeds, equity issuance costs and other conclusions and

## Non-GAAP Reconciliation - Adjusted Net Income



(\$mm)	2015A	Q1 16	Q2 16	Q3 16	Q4 16	2016A	Q1 17	Q2 17	Q3 17
Net (loss)/income as reported	(\$68)	(\$8)	(\$0)	(\$20)	(\$11)	(\$40)	\$2	\$1	(\$2)
Loss/(income) from Swiss discontinued operations	14	2	1	0	(2)	1	0	0	0
Loss/(income) from divested business <sup>(1)</sup>	1	1	0	0	(0)	1	0	0	0
Stock based compensation expense/(credit)(2)	9	(1)	(3)	1	(1)	(5)	(3)	(0)	0
Monitoring fees and expenses(3)	2	1	1	1	1	3	1	1	1
Legacy private company expenses(3)	3	1	1	1	1	3	1	1	1
Amortization <sup>(4)</sup>	9	2	2	2	2	8	2	2	2
Restructucturing & non-recurring items <sup>(5)</sup>	11	2	(3)	6	2	7	1	1	2
Loss on extinguishment of debt <sup>(6)</sup>	0	0	0	0	3	3	0	0	0
Goodwill impairment loss <sup>(7)</sup>	0	0	0	0	1	1	0	0	0
Foreign exchange (gains)/losses(8)	12	1	7	3	9	21	(2)	(7)	(3)
(Gain)/loss on sale of assets(9)	0	0	(1)	6	(1)	3	0	0	0
Non-GAAP tax adjustment benefit/(expense)	(10)	(1)	(1)	(3)	(2)	(6)	0	(1)	(1)
Adjusted Net Income	(\$17)	(\$2)	\$5	(\$4)	(\$0)	(\$1)	\$1	(\$2)	(\$1)
Supplemental Information			4.				4.4	4.	
Depreciation	\$21	\$4	\$4	\$4	\$4	\$15	\$3	\$4	\$4
GAAP interest expense	\$45	\$12	\$12	\$12	\$12	\$47	\$11	\$12	\$12
GAAP pension expense	\$2	\$1	\$1	\$1	\$0	\$3	\$1	\$1	\$1

- Emigo divested L.S, a non-core food testing business, in October 2016. It was part of the CRS segment.

  Relates to periodic revaluation of Stock Appreciation Rights.

  Private equity monitoring fees and expenses, and other legacy private company costs that will be eliminated with AHPAC transaction.

  Intangible amontzation relationship 2009 agoing private transaction and 2014 Harfan acquisition. Includes backlog, customer relationships, trade names, developed technology,

  Includes severance, accelerated depreciation, and other implementation costs related to business restructuring. Also includes integration costs related to Harfan acquisition. Other non-recurring items include expenses relating to the issuance
  of equity, insurance deductable and proceeds related to a fire.

  Relates to the extinguishment of previous financing arrangements.

  Goodwill impaliment loss relating to the RMS Rest of World business.

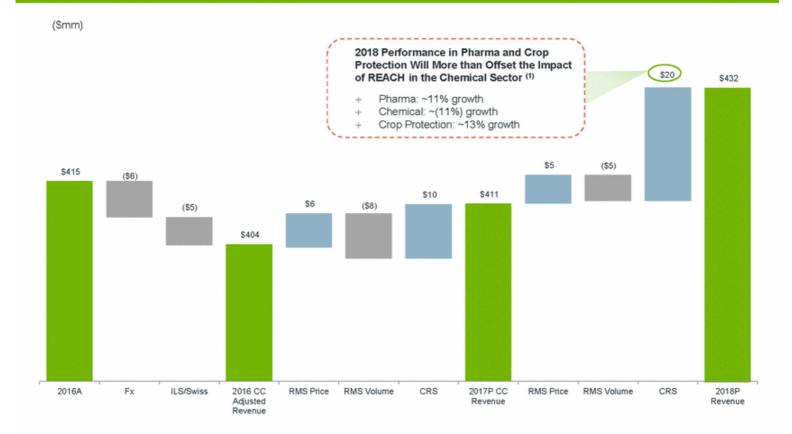
  Relates to urrealized foreign exchange againsfosses on infercompany loans.

  Relates to the loss on sale of assets in Switzerland, the loss on the sale of the non-core food testing business less the gain from casualty insurance proceeds.



## Revenue Bridge from 2016 to 2018







Note: Constant currency figures assume GBP-USD rate of 1.30

1) Based on forecasted CRS gross orders.

## Pro Forma Adjusted EBITDA Bridge from 2016 to 2018 ENVIGO

(\$mm)



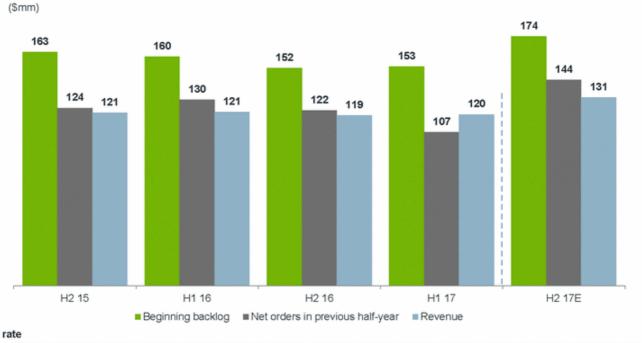
++++

Vote: Constant currency figures assume GBP-USD rate of 1.30

44

## CRS Revenue Predictability(1)





#### Conversion rate

Revenue/ Net orders	97%	94%	97%	112%	91%
Revenue / Beg. Backlog	74%	76%	78%	78%	76%

++++

) Shown on a constant currency basis

### Achievable Normalized Growth Forecast



- Management estimates that negative revenue impact from above-average cancellations in Q2-Q3 2016 is \$2mm in 2016 and \$8mm in 2017E
- + On a constant currency basis, this implies ~3% revenue growth for 2018 forecast vs. normalized 2017E

### Revenue(1) (\$mm) PF Adj. EBITDA(1) (\$mm) (\$mm) (\$mm) Excludes estimated above-average cancellations impact Excludes estimated above-average cancellations impact +14.2% CC \$87 +18.2% CC > \$76 +2.9% CC \$432 +3.2% CC > \$416 -\$67 -\$412 -\$408 2017E 2018E 20164 2017E 2018E



) Shown on an actual FX basis, excludes discontinued and divested operations (Switzerland and ILS). EBITDA figures inclusive of estimated net public company operating expenses for Envig

# Historical Pro Forma Segment Detail



(\$mm)		Actual Fx								Constant Fx								
	2015A	Q1 16	Q2 16	Q3 16	Q4 16	Q1 17	Q2 17	Q3 17	2015	Α	Q1 16	Q2 16	Q3 16	Q4 16	Q1 17	Q2 17	Q3 17	
CRS Revenue <sup>(1)</sup>	\$253	\$64	\$65	\$61	\$57	\$59	\$58	\$65	\$2	27	\$60	\$61	\$60	\$59	\$61	\$59	\$64	
CRS Operating Income <sup>(1)</sup>	\$55	\$16	\$19	\$13	\$17	\$19	\$12	\$18	\$	45	\$15	\$17	\$13	\$17	\$20	\$12	\$18	
CRS Adjusted EBITDA <sup>(1)</sup>	\$67	\$18	\$20	\$15	\$19	\$19	\$14	\$20	\$	57	\$16	\$18	\$15	\$19	\$20	\$14	\$20	
RMS Revenue	\$169	\$43	\$43	\$41	\$37	\$42	\$41	\$39	\$1	67	\$43	\$42	\$41	\$38	\$43	\$42	\$39	
RMS Operating Income	\$14	\$5	\$6	\$5	\$3	\$7	\$6	\$4	\$	14	\$5	\$6	\$5	\$3	\$7	\$6	\$4	
RMS EBITDA	\$22	\$7	\$7	\$6	\$4	\$9	\$7	\$5	\$	22	\$7	\$7	\$6	\$4	\$9	\$7	\$5	
Corporate PF Operating Loss <sup>(2)</sup>	(\$43)	(\$8)	(\$7)	(\$10)	(\$9)	(\$8)	(\$9)	(\$9)	(\$	41)	(\$8)	(\$7)	(\$10)	(\$8)	(\$8)	(\$9)	(\$9)	
Corporate PF Adjusted EBITDA(2)	(\$30)	(\$8)	(\$8)	(\$8)	(\$7)	(\$8)	(\$7)	(\$7)	(\$	28)	(\$8)	(\$8)	(\$8)	(\$6)	(\$8)	(\$7)	(\$7)	
Envigo Revenue <sup>(1)</sup>	\$422	\$107	\$108	\$101	\$94	\$101	\$99	\$104	\$3	94	\$103	\$103	\$101	\$97	\$104	\$100	\$103	
Envigo PF Adjusted Operating Income <sup>(2)</sup>	\$26	\$13	\$18	\$7	\$11	\$18	\$9	\$13	\$	18	\$12	\$16	\$7	\$12	\$19	\$9	\$13	
Envigo PF Adjusted EBITDA(2)	\$59	\$17	\$20	\$14	\$16	\$20	\$14	\$18	\$	50	\$15	\$18	\$13	\$16	\$21	\$15	\$18	



Note: Constant FX assumes GPB-USD rate of 1.30 and EUR-USD rate of 1.10. Operating income line items are before intangible amortization expense

Excludes revenue and operating income/losses from Swiss discontinued operations and ILS divested operations.
 Includes proforma net benefit related to elimination of legacy private company costs, net of new public company expenses.